



14<sup>th</sup> September 2019 1.35 Miles (2.17km)

# **FINAL INSTRUCTIONS**

## **BRSCC MALLORY PARK RACE DAY**

This meeting is organised by the British Racing & Sports Car Club Ltd governed by the General Competition Rules of the Motorsport UK, incorporating the provisions of the International Sporting Code of the FIA, additional Supplementary Regulations and any written instructions the organisers issue for the event.

These Final Instructions should be read in conjunction with any further instructions or bulletins issued by the organisers.

Entry Enquiries: Liz Goodrich

BRSCC, Homesdale Business Park, Platt Industrial Estate, Maidstone Road, Borough Green, Kent TN15 8JL Tel: (01732) 780100 Fax: (01732 885783) e-mail <u>liz@brscc.co.uk</u>

#### 1 Permits

This event will be held under the following MOTORSPORT UK Permit numbers:

National B 111715 Clubmans 111714

This event is NCAFP permitted

#### 2 Officials

Motorsport UK Steward	John Spencer
Club Stewards	John Newman, David Simons
Senior Clerk of the Course	Glynn Lee
Clerk of the Course	Terry Scannell
Probationary Clerk of the Course	Kelly Williams-Janes, Paul Levitt
Secretary of the Meeting	Tony Carwithen
Chief Scrutineer	Bob Bassett
Chief Medical Officer	Dr. Ali Hussain
Chief Timekeeper	Nick Palmer
Chief Marshal	Alan Tyson
BRSCC Safeguarding Officers	Liz Goodrich, Penny Mattocks

## 3 Passes

Tickets and passes have been sent under separate cover. **Note:** All passes must be produced for inspection by security at the entrance gate, anyone not able to show their ticket will be asked to pay. If anyone has passes for someone else they will need to be left at the Hairpin gate in an envelope clearly labeled. **Passes are not valid after 11:00am**. Mallory Park will not refund anyone who pays to get in and then picks up tickets from someone in the paddock.

#### Venue Access

Access to the paddock will be from 16.00 on Friday 24<sup>th</sup>. Competitors must vacate the paddock by 21.00 on Saturday 25<sup>th</sup>.

## 5 Health & Safety

At all times whilst in the confines of the venue competitors should comply with the Circuit and Club Safety Guidance Notes printed further on in this instructions.

## 6 Pit & Paddock Areas

Please see the Paddock Plan in Section 24. Please ensure that you do not park across the emergency lanes. Any competitor/team that have stationed themselves in the incorrect place in the paddocks and has refused to move when asked by a BRSCC official may be reported to the Clerk of the Course.

6.1 Engine/Noise Pollution

Engines must not be run before **09.00hrs** or after **18.00hrs** on the day of the meeting. It is forbidden to start the engine of any competing car in the Pits and Paddock area at any time whatsoever on the day immediately before the date of the meeting. Circuit Security Contractors are empowered by the organisers to strictly enforce this regulation.

## 6.2 Paddock

- (a) Waste oil should be removed from the venue or disposed of in the waste oil containers where provided.
- (b) All domestic rubbish must be placed in the bins provided; any scrap vehicle parts including tyres must be removed from site.
- (c) Any person damaging the surface or services beneath the paddock area may be disqualified from the meeting and the circuit operators may take additional action to recover damages.
- (d) Hospitality is not permitted in the paddock/pit area without the express permission of the circuit owners. The only exception to this is hospitality for competitors and official team personnel.

## 6.3 Pit Lane

- (a) The outer lane or lanes are to be kept unobstructed to allow safe passage of cars at all times. The onus shall be on all drivers to take due care and drive at minimum speeds in the Pit Lane.
- (b) Please observe the pit lane speed limit which is **50kph**.
- (c) Refuelling in the pit lane is not permitted unless stated in the Championship/series Regulations.
- (d) Children under the age of 16 years are not permitted in the pit lane area.
- (e) Smoking is not permitted in the pit lane.
- (f) Only two personnel per car are allowed on the pit wall during any track session, whether it be practice, qualifying or races. The two personnel must be nominated to the Secretary of the Meeting and in possession of the appropriate wristband. In the event of an Endurance race over 90 minutes, three personnel per car are allowed on the pit wall. Please see the nomination form at the back of these Final Instructions.

## 6.4 Support Vehicles

The use of vehicles is not permitted unless towing a trailer for the purpose of transporting ancillary motor race equipment in the pit & paddock area. No competitor may use a support vehicle in the pit road at any time unless authorised by a race official. Any misuse of "support vehicles" will be brought to the attention of the Senior Officials and appropriate action may be taken.

## 7 Signing On For Competitors

All competitors will sign on in the Paddock Office which is located at the bottom of Race Control. All championships must sign on at the times allocated on the Official Timetable.

- 7.1 All drivers must provide at Signing On:
  - Drivers Motorsport UK Competition Race Licence and Motorsport UK Entrants Licence (Where applicable).
    Competitors with Non Motorsport UK Competition Licences are reminded that under Article 2.3 of the International Sporting Code, written approval must be given by their ASN to compete in this event. Written approval will be checked at signing on.
  - (b) Drivers Medical Certificate (if not incorporated in the Licence)
  - (c) Valid Club Membership (where applicable)

Drivers are reminded that upgrade cards must bear a recent photograph and be signed by the driver before presentation to the officials at Signing On. Without these they are not valid. Upgrade can be downloaded from <a href="https://www.motorsportuk.org/assets/2019competitorupgradecard.pdf">https://www.motorsportuk.org/assets/2019competitorupgradecard.pdf</a>

7.2 It is the responsibility of the driver to collect his/her licence and/or upgrade card after the event.

## 8 Scrutineering

All vehicles will be scrutinised in the Scrutineering Bay at the times stated in the official timetable and will need to be presented with the correct competition number and the correct driver details.

At Scrutineering drivers must provide:

- (a) Competition Car
- (b) Paperwork from BRSCC Officials confirming driver has signed on.
- (c) Crash helmet, visor or goggles, overalls & FHR device (if required)
- (d) Vehicle Identification forms (if required)
- (e) MOT/road fund licence (if required)

#### 9 Eligibility

In addition to the series Eligibility Scrutineers, eligibility may be checked by a member of the Motorsport UK Technical Commission as listed in the Motorsport UK Officials' Yearbook Appendix 5(d).

## 10 Briefings

Individual championship/series briefings maybe called as required and, where not listed below, a bulletin will be issued. All briefings below will take place in the **Briefing Room on the Ground Floor of the Race Control building.** 

- Monoposto Tiedeman Trophy at 09:15
- BRSCC Alfa Romeo Championship at 11:40
- Hyperdrive ST-XR Challenge at 10:10
- Track Attack Nippon Challenge/ Tricolore Trophy/ Multi Marques at 10:40
- Welsh Sports & Saloon Car Championship at 11:10

Attendance at the above meetings is mandatory.

## 11 Qualifying / Grids

Qualifying will take place as per the timetable. It is the driver's responsibility to be ready at least 20 minutes before their timetabled session. Scrutineering labels must be affixed to the vehicle and clearly displayed before it is allowed onto the track. Drivers should go to the assembly area 20 minutes before published times and then when directed by the course marshal they should proceed onto the circuit.

Double Header Races: Unless championship/series regulations stipulate otherwise, grids for the second race of a double header event with only one qualifying session will be based on the finishing order of the first race. Retirements will be placed at the back of the grid in reverse order of retirement.

#### 12 Circuit Access

Access to the Circuit will be via the Assembly Area.

#### 13 Race Start Procedure

All start procedures will be in accordance with the Championship/Series regulations. It is the competitor's responsibility to ensure that they are ready in good time. Under ideal conditions the racing programme may be brought forward. Grids will be formed as per Championship/series Regulations and the terms of the Circuit Licence.

Where races are set for a set time duration, the chequered flag will be shown to the race leader the first time he passes the Finish Line after the time has elapsed.

#### 13.1 Standing Start

The lap from the Assembly Area to the grid constitutes the green flag lap. It is the competitor's responsibility to maintain their grid position during the green flag lap. Once this lap has been completed and vehicles are stationary (and in their correct positions) the 5 second board will be shown and then the red lights will be displayed. At some time between 2 and 7 seconds the red lights will switch off – signalling the start of the race.

The following Championships/Series will use a Standing Start

- Monoposto Tiedeman Trophy
- BRSCC Alfa Romeo Championship
- Hyperdrive ST-XR Challenge
- Track Attack Nippon Challenge/ Tricolore Trophy/ Multi Marques

#### 13.2 Rolling Start

Vehicles will be correctly positioned in the assembly area, then proceed as directed onto the grid from where they will begin the rolling lap behind a Lead Car. Once the Lead Car has returned to the pits the red lights will switch off - signalling the start of the race.

The following Championships/Series will use a Rolling Start

• Welsh Sports & Saloon Car Championship

#### 13.3 Safety Car Intervention

The Clerk of the Course will have the facility for the use of the Safety Car during the races in accordance with the Championship/Series regulations. It is the driver's responsibility to make sure they are fully aware of these regulations. The Safety Car will join the circuit from the pit lane exit and will exit the circuit via the pit lane entrance.

#### 13.4 Change in Weather Conditions

Should there be a change in weather conditions which would necessitate an additional green flag/formation lap, then at the discretion of the Clerk of the Course, the race duration may commence once the last car starts the additional green flag/formation lap.

In the event of circuit light failure for either start type the Union /National flag will be used to start all races.

#### 14 End of Track Session Procedure

- 15.1 At the end of each track session, be it qualifying or the actual race, all vehicles must slow down after taking the chequered flag and leave the circuit as directed by officials at the Esses bend, returning to Parc Fermé as required.
- 15.2 At the end of your race, presentations will be carried out in accordance with championship/series regulations if time permits. Please follow instructions of race marshals etc. In the case where the presentation does not take place immediately after the race, competitors should report to the Paddock/Race Secretaries office.

#### 15 Judicial

Breaches of driving standards will be firmly dealt with. If the Clerk of the Course wishes to view evidence from the TV production company, any competitor's personal in-car camera, and/or data logging evidence in order to assist with his enquiry into a breach of driving standards he may order that the results remain provisional and he may take judicial action at a later date. However, the use of video evidence and/or data logging evidence is at the sole discretion of the Clerk of the Course.

#### 16 Judges

Judges may be appointed in accordance with Motorsport UK Regulation [Q 18]

#### 17 Stop & Go Drive Through Penalties

The Clerk of the Course reserves the right to impose a 'Stop/Go Penalty / Drive Through penalty' in accordance with Motorsport UK Regulation [Q 12.6].

#### 18 Social Media

Please take time to read the Motorsport UK's guidelines on Social Media which can be found at <u>https://www.motorsportuk.org/assets/motorsportuksocialmediapolicyandguidance.pdf</u> Please refrain from making comments about fellow competitors and officials that could be interpreted as bringing your championship, the hosting circuit, the BRSCC and individual drivers and officials into disrepute.

#### 19 New Track Regulation

We draw your attention to a new Motorsport UK Regulation, Q14.4.4, which states "Causing a collision, repetition of serious mistakes or the appearance of a lack of control over the car (such as leaving the track) will be reported to the Clerk of the Course and may entail the imposition of penalties up to and including the disqualification of any driver concerned."

#### 20 Race Day Information

The organisers will try to run the programme as published, but they reserve the right to delay or bring forward event times to suit the conditions of the day. Copies of practice times, grid sheets, provisional results and official bulletins etc will be posted on the official notice board and additional copies may be obtained from the Paddock/Race Secretaries office.

#### 21 Video Equipment

Video equipment must be fitted to the vehicle prior to scrutiny and the scrutineer must be advised.

#### 22 Special Circuit Notes

#### (a) Paddock

The roadways within the Paddock Area must be kept clear of all vehicles at all times.

#### (b) Noise

All vehicles using the circuit must comply with any noise emission regulations which may be in force at the time, as laid down by Motorsport UK or The Hinckley and Bosworth Borough Council. The circuit operator reserves the right to reduce these noise limits if, in their opinion or the opinion of the Hinckley and Bosworth Borough Council, it is considered necessary to do so.

#### (c) Illegal Driving

All competitors are reminded that they are liable to disqualification from the meeting if any person associated with their team who is below the age at which a driving licence may be issued, is seen riding or driving a motor vehicle of any type within the paddock, or any other part of the grounds. Competition vehicles must not be used to transport personnel unless the passenger/s are within the framework of the vehicle.

## (d) Pit Signalling Wall

This must be kept clear of all team personnel at the start of each race until all cars have entered Gerards corner on the first lap.

## (e) Fuel Station

The circuit fuel station will be open from 08.30 on the day of the meeting. It is situated in the Paddock next to the Scrutineering Bay.

## (f) Track Limits

Any competitor driving beyond the extent of the race track surface, to include kerbs, and driving on the grass/dirt through corner cutting and running wide, may, if adjudged to have done so, be subject to the issuing of a time penalty or in the case of more serious offence or repeated offence be subject to a drive through penalty. For this purpose the designated stop/go box is at the base of Race Control.

At Competitors should be aware that specific guidance has been issued by the MOTORSPORT UK regarding penalties to be applied for drivers breaching track limits. These are as follows:

2<sup>nd</sup> offence – warning flag 3<sup>rd</sup> offence – 5 second penalty

4<sup>th</sup> offence – 10 second penalty

 $\mathsf{5}^{\mathsf{th}}$  offence – drive through penalty

6<sup>th</sup> offence - disqualification

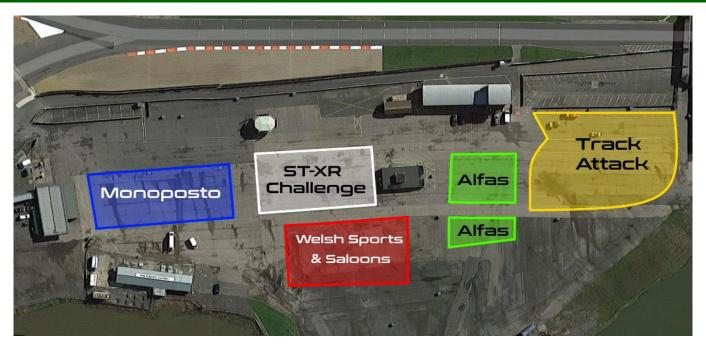
Competitors may also have their fastest lap times in practice/qualifying disallowed if they breach track limits.

## (g) Café Opening hours

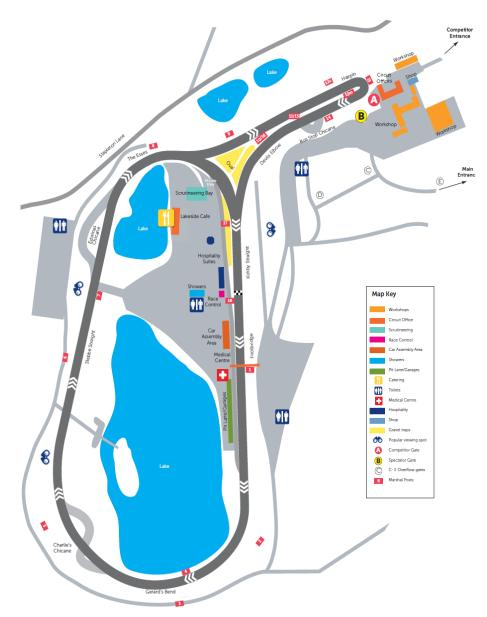
The Café will be open from 17.00 on Friday and from 07.00 to 18.00 on Saturday.

## 23 Testing

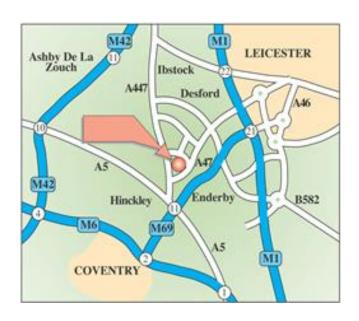
For availability, costs and how to book please visit <u>https://www.malloryparkcircuit.com/msa-acu-general-testing/</u> or call the circuit on 01455 502214.



25 Circuit Map



#### 26 Directions



**Mallory Park** is situated in the village of Kirkby Mallory, just off the A47, between Leicester and Hinckley. There is easy access by road and all major cities are in reach. Look for the brown tourism road signs, including those which bring you direct from junction 21 of the M1.

Leicester - 8 miles (A47) Birmingham - 30 miles (M6, M69 junction 1, A5) Coventry - 12 miles (M69 junction 1, A5) Derby - 30 miles (M1 Junction 21, A47) London - 95 miles (M1, junction 21, A47) Manchester - 90 miles (M6, M69 junction 1, A5) Northampton - 30 miles (M1, junction 21, A47) Sheffield/Leeds - 90 miles (M1, junction 21, A47)

The nearest railway station is at Nuneaton (01162-481000)

## Nearest Airports

Birmingham International (30 Minutes) East Midlands (01332 852852)

## 27 Health & Safety Guidance Notes for use by Entrants and Competitors

#### 1. Storage and use of Petroleum Spirit

- 1.1 All petroleum spirit must be stored in metal containers complying with the relevant British Standard, away from any source of ignition.
- 1.2 All containers must be indelibly marked "Petroleum Spirit Highly Flammable".
- 1.3 All empty containers must be removed from the venue after the event.
- 1.4 Petrol is to be used as fuel only and not for any other purpose.
- 1.5 Generators should be powered by diesel.
- 1.6 Personnel must be suitably trained and wear appropriate personal protective equipment (PPE), before using petrol.
- 1.7 All vehicle refuelling is to take place in the open air. A no smoking ban must be enforced by the person in charge of the refuelling process.
- 1.8 Your attention is drawn to the Petroleum (Consolidation) Act 1928 and the Petroleum Spirit (Motor Vehicles) Regulations 1929, The Control of Hazardous to Health Regulations 2002 (and amendments) and the Regulatory Reform (Fire Safety) Order 2005 must be complied with.
- 1.9 Competitors and entrants are reminded to check Final Instructions for fuel availability at the circuit. If it is available then it will not be necessary to carry large quantities of fuel inside vehicles.

## 2. Hazardous Substances

- 2.1 Some vehicle parts, for example brake and clutch linings, contain asbestos. Entrants are encouraged to use non-asbestos substitutes wherever possible. Where asbestos is used, every effort should be used to prevent asbestos dust getting into the air.
- 2.2 Some mineral oils may cause skin cancer. Prolonged contact should therefore be avoided wherever possible. Where contact does occur any contamination should be washed off immediately. The wearing of contaminated clothing (including overalls) should also be avoided.
- 2.3 Various other substances may cause disease or ill health even after very short exposures. Manufacturers and suppliers of such substances are obliged to provide customers with information about the possible harmful effects of their products upon request (Safety Data Sheets).
- 2.4 Personnel must be suitably trained and wear appropriate personal protective equipment (PPE), before using any COSHH substances.
- 2.5 The requirements of the Control of Substances Hazardous to Health Regulations 2002 (COSHH) (as amended) must be complied with.
- 2.6 The Championship Regulations must always be complied with when selecting vehicle parts.

## 3. Electrical Safety

- 3.1 All electrical equipment must be maintained in a safe condition and hold a valid Portable Test (PAT) Certificate.
- 3.2 Extension leads and cables should be flexible and not of semi-rigid cable of the type used for household wiring. Neoprene covered cable will resist damage by oil.
- 3.3 All electrical equipment to be used externally should be weather proof.
- 3.4 Only British Standard UK plugs or adaptors permitted in site sockets and no overloading of circuits, particularly in the pit garages.
- 3.5 Hand tools should preferably be of the "double insulated" or "all insulated" type as these provide valuable protection against electric shock.
- 3.6 Electrical equipment and hand tools should not be used in areas where flammable vapours may be present, for example where fuel is being stored or refuelling is taking place.
- 3.7 The Electricity at Work Regulations 1989 must be complied with, or any deviations documented.

## 4. Fire Precautions

- 4.1 Smoking is prohibited in all enclosed areas, including without limitation in the pit garages and in the pit lane.
- 4.2 All potential sources of ignition should be kept away from petroleum spirit and vapours. Clear no smoking signage displayed where possible.
- 4.3 Fire lanes and roadways to be kept clear and not blocked.
- 4.4 Ensure safe access and egress is available in and around team areas, this includes the provision of adequate lighting levels.
- 4.5 The lighting of barbecues is prohibited in the paddock and pits area.
- 4.6 All teams should carry a suitable fire extinguisher in accordance with the relevant Governing Body regulations.
- 4.7 Fire extinguishers should not be removed from fire points unless they are being used on a fire.
- 4.8 All fires must be reported immediately to an official or member of the venue management.
- 4.9 Teams are encouraged to train their members in the correct use of fire extinguishers.
- 4.10 All fire notices and orders to evacuate must be complied with.
- 4.11 The requirements of the Regulatory Reform (Fire Safety) Order 2005 must be complied with.

## 5. Working at Height

- 5.1 Teams are encouraged to work at ground level where at all possible.
- 5.2 Only well trained competent personnel to work at height.
- 5.3 Personnel working at height must be protected from falling e.g. Using a harness and ropes or handrails.
- 5.4 All working at height must be well planned and supervised with safe systems of work followed.
- 5.5 Reassess working at height safe working practices during adverse weather conditions.
- 5.6 Team members shouldn't work underneath those at height unless wearing head protection.
- 5.7 Appropriate non-slip footwear and protective equipment to be worn.

## 6. Compressed Gas Equipment

- 6.1 Air blasts from the over inflation of tyres can cause injury. Tyres should therefore not be inflated to pressures above the manufacturer's recommendations.
- 6.2 All airlines should be in good condition and be inspected regularly.
- 6.3 Always stand clear when inflating tyres and wear protective clothing.
- 6.4 Compressed gas cylinders to be used by well trained personnel only and no under 16 yr olds. Any form of horseplay involving compressed air or gas is prohibited.

- 6.5 Compressed gas cylinders should be stored in accordance with the relevant working practices and legislation.
- 6.6 Where any person is at work the requirements of the Pressure Systems Safety Regulations 2000 must be complied with.

## 7. Jacks and Axle Stands

- 7.1 Vehicles should only be raised on jacks and supported by axle stands which are in good condition, well maintained and rated to lift the vehicle weight safely.
- 7.2 Jack vehicles only on level, undamaged floors.
- 7.3 Use the handbrake and/or chocks to stop the vehicle moving by supporting the wheels.
- 7.4 Jacks should only be used for lifting the vehicle. Axle stands should always be used to support the vehicle weight.
- 7.5 Vehicle engines should not be run whilst the weight of the vehicle is supported by axle stands.
- 7.6 Follow manufacturer's guidance for using and maintaining equipment. Thorough examination and testing require every 6 months minimum, with regular inspections and checks when used.
- 7.7 Lifting Operations and Equipment Regulations 1998 (LOLER) and Provision and Use of Work Equipment Regulations 1998 (PUWER), must be adhered to.

## 8. General Working Practices

- 8.1 All working areas should be kept clean and tidy, and any waste should be removed regularly and placed in the containers provided.
- 8.2 All spillages should be cleaned up immediately.
- 8.3 Trailing cables, wires and hoses should not be allowed to create a trip hazard, use cable matting or tape them safely, where possible.
- 8.4 Whenever vehicle engines are being run, adequate ventilation should be ensured.
- 8.5 Pathways and roads should not be obstructed by storage boxes, vehicles or kit.
- 8.6 All safety notices must be complied with.
- 8.7 Any person carrying out any work must ensure that they adopt safe working practices at all times and comply with any relevant statutory provisions and/or published guidance.
- 8.8 Persons under the age of 16 are not allowed in the pits or pit lane.
- 8.9 Tailgates on Transporters must remain closed at all times except when equipment is being loaded/unloaded.

## 9. Noise

- 9.1 Exposure to excessive noise may result in hearing loss or other complaints. These may be short term or, after repeated exposure, permanent.
- 9.2 All persons should avoid being exposed to excessive noise and where this is unavoidable, they should wear ear plugs or defenders to the appropriate British Standards.
- 9.3 It is recommended ear protection is worn when working in pit lanes and in pit garages, where particularly high levels of noise are recorded.
- 9.4 Where any person is at work, the requirements of the Noise at Work Regulations 1989 must be complied with.

## 10. Manual Handling of Loads

- <sup>10.1</sup> Lifting, carrying and propelling loads by bodily force are a major cause of injuries. All teams are encouraged to train their members in safe manual handling techniques.
- <sup>10.2</sup> All manual handling lifting should be well planned and safe, with the weight of loads being lifted known.
- <sup>10.3</sup> Where any person is at work, the requirements of the Manual Handling of Loads Regulations 1992 must be complied with.

## 11. Waste

- <sup>11.1</sup> All waste oil must be placed in containers marked "Waste Oil" located in the facility room at the rear of each Pit Garage Block.
- <sup>11.2</sup> Waste tyres and empty petrol/oil containers should not be left at the venue.
- <sup>11.3</sup> Teams and competitors are urged to take any other form of waste with them when they leave the venue, or leave it in the refuse containers provided.
- <sup>11.4</sup> Your attention is drawn to the requirements of the Environmental Protection Act 1990.

## 12. Vehicle Safety

- <sup>12.1</sup> A maximum 10 mph speed limit is in force in all public areas including paddocks and service roads. This applies to all vehicles including mopeds and motorcycles, with the exception of emergency vehicles attending an incident.
- <sup>12.2</sup> Public members (and accompanied children) are permitted in working paddock area; therefore drivers are requested to take extra care on these tight localised areas.
- <sup>12.3</sup> Venue signage must be adhered to.
- <sup>12.4</sup> Persons riding mopeds and motorcycles up to 125cc must have a current UK provisional driving licence or its

international equivalent.

- <sup>12.5</sup> Persons riding motorcycles over 125cc must have a current full UK motorcycle licence or its international equivalent.
- <sup>12.6</sup> Any motorcycle, moped, scooter or other such bike/trike/quad must be ridden with all due care, the rider must have an appropriate helmet, and the vehicle must be road-legal, taxed and insured. There will be no access outside the Paddock Area. They may only be used within circuit grounds on official race team business. Recreational use is strictly prohibited.
- <sup>12.7</sup> Motorcycles should not be ridden in spectator areas.
- <sup>12.8</sup> Vehicles must be driven or ridden as per manufacturer's instructions and with the set amount of passengers.
- <sup>12.9</sup> All vehicles must at all times keep to the marked roads when moving round the venue.
- <sup>12.10</sup> Breaches to this guidance may result in vehicles keys being taken away and the vehicle being confiscated until teams leave site.

## 13. First Aid

- <sup>13.1</sup> Any person sustaining an injury or feeling unwell should seek treatment from the on site emergency services.
- <sup>13.2</sup> To call the first aid or emergency services contact any official or member of the venue management.

## 14. Public Safety

- <sup>14.1</sup> Competitors and Entrants should be aware that the paddock may be open to the public and should act in a manner so as not to put either themselves or any other person at risk from injury.
- <sup>14.2</sup> Competitors and Entrants should exercise particular caution when the paddock is busy and during pits and track walkabouts.

## 15. Incident Reporting

<sup>15.1</sup> All accidents where any person sustains injury, or where damage to property occurs, must be reported immediately to an official or a member of the venue management.

## 16. Temporary Structures

- <sup>16.1</sup> All temporary structures must be constructed as per manufacturer's instructions, adhering to safe method statements and safe working practices, by competent, well trained personnel only.
- <sup>16.2</sup> Structural plans and weight loading calculations must be known and adhered to during build and breakdown activities.
- <sup>16.3</sup> Emergency procedures to be devised and staff trained on them e.g closing structure down in high winds.
- <sup>16.4</sup> Competent supervisor to sign-off the structure before being used by public or circuit staff.

# 17. Governing Body Regulations

<sup>1</sup> Competitors and Entrants are reminded of their obligations to comply with the requirements of the appropriate sporting regulations at all times and these Guidance Notes should be read in conjunction with all other relevant regulations.



# PIT WALL PERSONNEL NOMINATION FORM

I- As per the Motorsport UK 2019 Yearbook (Section [Q] 13.1.5.(a)) A maximum of one timekeeper and one person detailed by the entrant for the purpose of signalling may be on the pit wall/signalling area at any time unless the Supplementary Regulations stipulate otherwise.

**II-** In the event of an Endurance Race defined in **Section [Q] 6.2** as a "*Race scheduled to have a minimum of 90 minutes duration with refuelling permitted and/or Driver stops and/or Driver changes, as an integral part of the race*"; the Motorsport UK Yearbook stipulates that "*there must be no more than 3 people on the pit wall, per car*" (**Section [Q] 6.2.4.1(iii)**).

PLEASE BRING THIS FORM (ALREADY COMPLETED) WITH YOU TO SIGNING ON.

Circuit:		Event Date:		
Driver Name:				
Championship:				
Team Name (if applicable):				

Signature: .....

Despite the organisers taking all reasonable precautions, unavoidable accidents can happen. Therefore, by signing this form you agree that the nominated personnel will be present on the pit wall & pit lane at their own risk.

## PIT WALL PERSONNEL

Name 1: .....

Name 2: .....

Endurance Events Only (tick if appropriate)

Name 3: (Endurance only)

On receipt of the completed form, the Secretary of the Meeting will issue wristbands for the personnel nominated above.

IMPORTANT NOTE: The Secretary of the Meeting MUST be informed of any changes in pit lane personnel. Individuals not nominated on this form will not be allowed on the pit wall.

A driver or entrant, whose personnel are not on the nomination form and are subsequently found on the pit wall, may be subject to a penalty under C.2.1 of the Motorsport UK Yearbook.